



temporary version June 2021









COMETE ULTIMATE MIPS

Shaped for speed, this race-winning road helmet gives you an edge with all-day comfort and added safety features.

Exclusive combination of safety technologies for maximum protection.

- Combination of EPS-4D and MIPS.
- EPS-4D technology for up to 30% better shock absorption than regular EPS construction.
- MIPS technology can reduce rotational motion transferred to the brain from angled impacts to the head.

Race-ready with the best combination of aero shape and ventilation.

- Aero-optimized shape minimizes wind drag. Airflow channels and vents engineered for maximum ventilation.
- Carbon reinforcement for extra large rear vent.

Comfort for all-day rides.

- Live Fit technology delivers an adaptive fit without compromising on weight using XRD[®] memory foam.
- Exclusive Autofit system offers perfect no-fuss chin strap adjustment.
- Superlight retention system offers optimal adjustability, comfort and head hold.

WEIGHT (G) / SIZE 260 / M

FEATURES

SAFETY


- Ultimate safety system combination
- EPS 4D impact protection
- MIPS with LIVEFIT

FIT

- AUTOFIT strap system
- LIVEFIT with XRD[®] breathable memory foam
- 37.5[®] padding fabric
- CLIMAFLOW air management Ergo Hold SL 3-position Retention System

CERTIFICATION

Double Certification: CE-EN1078 and CPSC 1203









Combining performance, comfort and protection, this 2 in 1 helmet is compatible for both road and cross-country thanks to a removable visor.

Ergonomically designed for XC and road performance

- Ergonomically designed for XC and road performance
- Removable visor allows you to adapt your helmet for different riding conditions
- Shaped to fit naturally and comfortably in the riding position

Stay cool and comfortable during your hardest efforts

- Exclusive Autofit system offers perfect no-fuss chin strap adjustment
- Live Fit technology delivers an adaptive fit and vibration absorption, keeping the helmet comfortably positioned with the use of XRD[®] foam.
- Syncro SL pad delivers maximum comfort with optimal cushioning and 37.5® technology to keep your head cool.
- Superlight retention system offers optimal adjustability, comfort and head hold.

Added protection of MIPS

Integrated MIPS technology can reduce rotational motion transferred to the brain from angled impacts to the head.

WEIGHT (G) / SIZE 265 / M

FEATURES

SAFETY

• MIPS with LIVEFIT

FIT

- AUTOFIT strap system
- LIVEFIT with XRD® breathable memory foam • 37.5® padding fabric
- Ergo Hold SL 3-position Retention System

PRODUCT DETAILS

- Mavic Care 3 year warranty and crash replacement program
- Reflective highlights
- Ponytail compatibility
 Removable visor
- Delivered with visor plugs

CERTIFICATION

Double Certification: CE-EN1078 and CPSC 1203





This comfortable, lightweight helmet is a great all-rounder for fitness riding, commuting or longer weekend adventures.

A personalized fit and comfort that lasts.

Superlight retention system offers optimal adjustability, comfort and head hold. 37.5[®] technology padding uses active particles to absorb heat from your head and wick sweat away five times faster. Anti-mosquito mesh on frontal vents shields you from bugs.

Lightweight performance.

■ Weighs only 245 grams (size M).

WEIGHT (G) / SIZE 245 / M

FEATURES

FIT

37.5[®] padding fabric
Ergo Hold SL 3-position Retention System

PRODUCT DETAILS

· Mavic Care 3 year warranty and crash replacement program

 Reflective highlights · Ponytail compatibility

CERTIFICATION

Double Certification: CE-EN1078 and CPSC 1203











CROSSRIDE SL ELITE

A lightweight performance helmet designed for comfortable cross-country riding.

Off-road comfort and adjustability.

■ Superlight retention system offers optimal adjustability, comfort and head hold. 37.5[®] technology padding uses active particles to absorb heat from your head and wick sweat away five times faster. Anti-mosquito mesh on frontal vents shields you from bugs.

Lightweight performance.

■ Weighs only 265 grams (size M with visor).

MTB-specific features.

Removable visor protects you from sun glare, branches and off-road debris. Bright colors add visual impact.

WEIGHT (G) / SIZE 265 / M

FEATURES

FIT

- \bullet 37.5 $^{\ensuremath{\mathbb{R}}}$ padding fabric
- Ergo Hold SL 3-position Retention System

PRODUCT DETAILS

- Mavic Care 3 year warranty and crash replacement program
- Reflective highlights
- Ponytail compatibility
- Removable visor
- Delivered with visor plugs

CERTIFICATION

• Double Certification: CE-EN1078 and CPSC 1203













HOT RIDE+ SL GRAPHIC TEE

Our lightest, close-fitting, sleeveless base layer is made with recycled yarns to keep you cool and comfortable whether you're riding outside on warm days or training indoors.

Stay cool and dry in the hottest temperatures

- Exceptionally breathable 3D mesh enhances airflow for excellent moisture management.
- The 3D mesh is made with recycled polyester that wicks sweat and dries quickly.

Engineered pattern making

- Ergonomic flatlock seams on shoulders eliminated added layer or bump beneath bib short straps or a jersey.
- Armhole depth is wide enough to reduce chaffing and boost breathability.
- Minimalist finishing on bottom hem saves weight and reduces thickness for comfort.

Stylish

- Graphic print makes a style statement when jersey is unzipped or when it's worn on its own.
- Design is inspired by mountain switchbacks with a subtle color gradient.

FEATURES

FABRICS

Recycled fabrics

CONSTRUCTION

- Dropped hem
- Crew neck
- LABEL
- Hot Ride +
- Slim Fit

COMPOSITION

• Body : 93% PES, 7% EL



HOT RIDE + SL TEE

This ultralight, sleeveless base layer is made with recycled yarns and fits like a second skin to keep you cool, dry and comfortable in the hottest riding conditions.

Stay cool and dry in the hottest temperatures

Exceptionally breathable 3D mesh fabric enhances airflow for excellent moisture management. The 3D mesh is made with 97% recycled polyester that wicks sweat and dries quickly.

Engineered pattern making

• Ergonomic flatlock seams on shoulders eliminate added layers or bump beneath bib short straps and a jersey. Armhole depth is wide enough to reduce chaffing and promote breathability. Minimalist finishing on bottom hem saves weight and reduces thickness for comfort.

FEATURES

• Recycled fabrics

CONSTRUCTION

Dropped hem
Crew neck

LABEL

Hot Ride +

Slim Fit

COMPOSITION • Body : 100% PES Side : 100% PES

NEW

NEW

NEW

COSMIC JERSEY This high-performance eye-catching jersey is lightweight, comfortable and breathable for warmweather riding. **Cool and comfortable**

- Highly breathable, quick-wicking, fast-drying fabric encourages air flow, keeping you from overheating
- Supple fabric feels soft to the touch makes it very comfortable to wear, thanks to a second skin effect

Ideal fit for all body shapes

- Highly stretch fabric able to accomodate different body shapes
- Slightly more relaxed fit compared to previous versions with long bonded sleeves

Exclusive features and style

- 3 rear pockets and 1 zipped pocket for easy access and security to your ride essentials
- Expandable pockets sit away from the body when fully packed
- All round elastic comfortably prevents jersey from riding up

Various different graphic applications highlight either the roots of Mavic with the black and yellow stripes, or the french touch as a nod to the french flag on the dark blue jersey

FEATURES

CLOSURE

NEW

NEW

- Full front zip
- · Staydown puller

CONSTRUCTION

- Reflective highlights
- · Elastic silicone waist
- Set in sleeve

POCKETS

• 3 back pockets + 1 zipped and extra 'trash pocket'

LABEL

Hot Ride

COMPOSITION

- Body: 86% PES, 14% EL Sleeve: 86% PES. 14% EL

ESSENTIAL JERSEY

The Essential summer jersey delivers a cool, comfortable feel and a superior fit that's perfect for your daily ride routine.

Stay cool, dry and comfortable.

- Main body material is comfortable against the skin and wicks away sweat quickly and effectively.
- Sleeves and side panels made with high-performance stretch fabric that increases the cooling effect.

Functional features for daily road riding comfort.

- Glued hem on sleeves and bottom comfortably grip your body.
- Three cargo back pockets, including a special pump pocket inside one.
- Reflective highlights to add visibility in low-light conditions.

Great fit for all body shapes.

- Made with our «Regular Fit» so it's suitable for all body shapes.
- Silicone elastic on back of the waist comfortably holds jersey in place.

FEATURES

- CLOSURE
- Full front zipStavdown puller

CONSTRUCTION

- Reflective highlights
- Set in sleeve
- Bonded bottom hem
- Elastic gripper with silicone

POCKETS

• 3 back pockets, including one with a specific compartment for a mini pump

LABEL

Hot Ride

COMPOSITION

Body: 89% PES, 11% EL
Shoulder: 84% PES, 16% EL











KSYRIUM JERSEY

Our streamlined jersey for riding without compromising functionality ideal for all your riding, training or speed in fast group rides.

Comfort and breathability

- Breathable fabric offers excellent moisture transfer
- Silicone elastic comfortably grips the body to hold jersey in place
- Technical pattern making construction prevents any fabric flapping

Suits for all body shapes

- Highly stretch fabric able to accommodate all body shapes
- Close fit without being restrictive

Smart details

- Ergonomic back pockets easy to access on the move with an elasticated hem for added security
- Expandable pockets sit away from the body when fully packed
- All round elastic comfortably prevents jersey from riding up

FEATURES

- CLOSURE
- Full front zip
- Staydown puller
- CONSTRUCTION · Set in sleeve
- POCKETS
- · 3 back pockets
- SEAMS · Flatlock seams
- LABEL
- Hot Ride
- COMPOSITION • Body: 86% PES, 14% EL

COSMIC ULTIMATE II BIBSHORT

This improved version of our lightest bib short delivers optimal muscle support without compromising freedom of motion and has a reworked chamy for a close, comfortable saddle feel with less bulk.

Muscle support without compromising freedom of movement

- Stretch-woven fabric provides effiective muscle support and vibration-damping for long rides.
- Advanced material is made with elastane yarn wrapped twice with polyamide yarns.
- Woven fabric is 20% lighter than standard knit fabric.

Firm yet supportive chamy for close saddle connection and less bulk

- Multi-layer chamois with 3 different densities featuring Ortholite[®] memory foam for a close saddle connection and less bulk.
- Ortholite[®] memory foam under ischial areas increases shock absorption by 20% compared to a standard insert.
- High-performance, next-to-skin fabric offers improved moisture management.

Stay cool in hot conditions

- Pre-shaped pattern provides extra air flow.
- Bonded, low-profile bib construction is cut below the navel for maximum ventilation.
- Broad elastic straps positioned for optimal expansion of the ribs and diaphragm.
- Special material dries twice as fast as standard material, offering superior moisture management.
- Each yarn is coated, resulting in a lighter weight fabric that absorbs less moisture and is more breathable.

FEATURES

INSERT

Ergo Contact

CONSTRUCTION

- Bonded low profile bib construction
- Reflective highlights
- Inside silicone leg grip
- Inseam length: 28 cm/11 inches
- Raw cut stretch layer

SEAMS

• Flatlock seam with piping reflective insert

PRODUCT DETAILS

Ortholite[®] memory foam

• Hot Ride + • SL

COMPOSITION • Body: 71% PA, 29% EL

COSMIC II BIBSHORT

Designed for comfort, support and superior fit, this bib short features our Ergo Contact insert, providing a close connection to the saddle that gives you comfort and control without added bulk.

Close saddle contact and support without added bulk

- Multi-layer Ortholite[®] memory foam chamois with 3 different densities for those who prefer a close saddle connection.
- Memory foam under ischial areas increases shock absorption by 20% compared to a standard pad.
- High-performance next-to-skin fabric offers improved moisture management.

Comfortable, snug leg hold

- Durable, light-support fabric with high elasticity ensures a comfortable hold on your legs while pedaling.
- 4-way stretch fabric engineered for maximum elasticity and abrasion resistance.

Technical details elevate comfort and style

- Elastic bib straps comfortably accommodate various body shapes and sizes.
- Raw-cut edge on leg bottom with silicon offers comfortable grip.
- Rear reflective elements add visibility in low-light conditions.

FEATURES

- INSERT
- Ergo Contact

CONSTRUCTION

- Bonded low profile bib construction
- · Reflective highlights
- Inseam length: 28 cm/11 inches

SEAMS

· Flatlock seams

LABEL

Hot Ride

COMPOSITION

• Body: 78% PA, 22% EL



KSYRIUM PRO II BIBSHORT

Designed for long-lasting comfort thanks to superior cushioning, this bib short has been improved with modern details.

Superior ergonomic saddle comfort

- Multi-layer Ortholite® memory foam chamy with 4 different densities for plush, cushioned saddle support.
- Ortholite® memory foam under ischial areas increase shock-absorption by 20% and vibrations dampening compared to a standard insert.
- High-performance next-to-skin fabric offers improved moisture management.

Comfortable, snug leg hold

- Durable, light-support fabric with high elasticity ensures a comfortable hold on your legs while pedaling.
- 4-way stretch fabric engineered for maximum elasticity and abrasion resistance.

Technical details elevate comfort and style

- Elastic bib straps comfortably accommodate various body shapes and sizes.
- Raw-cut edge on leg bottom with silicon offers comfortable grip.
- Rear reflective elements add visibility in low-light conditions.

FEATURES

- INSERT
- Ergo Cushion

CONSTRUCTION

- Inseam length: 24 cm/9.5 inches
- Reflective highlights
- Inside silicone leg grip
- Raw cut stretch layer

SEAMS

Flatlock seams

PRODUCT DETAILS
 Ortholite[®] memory foam

LABELHot Ride

COMPOSITION • Body: 78% PA, 22% EL





ESSENTIAL II BIB SHORT

This comfortable, supportive bib short is designed for everyday performance with an updated chamois and soft, supportive fabric.

Comfortable, snug leg hold

- Durable, light-support fabric with high elasticity ensures a comfortable hold on your legs while pedaling.
- 4-way stretch fabric engineered for maximum elasticity and abrasion resistance thanks to polyamide.

All-day comfort with the right amount of cushioning

■ Multi-layer Ergo Essential insert made with 2 different densities and progressive cushioning.

Ride-specific details and design

- Elastic bib straps add comfort and adjust to various body shapes and sizes.
- Wide elastic on the legs gives a firm, comfortable grip that's not too restrictive.
- Rear reflective elements add visibility in low-light conditions.

FEATURES

INSERT

Ergo Essential

CONSTRUCTION

- Inseam length: 24 cm/9.5 inches
- Reflective highlights
- Inside silicone leg grip
- Raw cut stretch layer

SEAMS

Flatlock seams

• Hot Ride

COMPOSITION

• Bottom: 78% PA, 22% EL • Insert: 90% PES. 10% EL



ESSENTIAL SHORT

This comfortable, supportive short is designed for everyday performance with an updated chamy.

Comfortable, snug leg hold

- Durable, light-support fabric with high elasticity ensures a comfortable hold on your legs while pedaling.
- 4-way stretch fabric engineered for maximum elasticity and abrasion resistance thanks to polyamide.

All-day comfort with the right amount of cushioning

■ Multi-layer Ergo Essential insert made with 2 different densities and progressive cushioning.

Ride-specific details and design

- Waistband construction comfortably holds the shorts in place across the abdomen.
- Raw cut edge on bottom leg combined with silicon offers a comfortable grip.
- Rear reflective elements add visibility in low-light conditions.

FEATURES

INSERT

Ergo Essential

CONSTRUCTION

- Reflective highlights
- Inside silicone leg grip
- Raw cut stretch layer

SEAMS

Flatlock seams

PRODUCT DETAILS

Large elastic waist

LABEL

Hot Ride

COMPOSITION

• Body: 78% PA, 22% EL





COSMIC H20 JACKET

Protect yourself from passing storms with a lightweight jacket that's totally waterproof and packs down easily into a jersey pocket.

Portable protection from rain and storms.

■ Weighs only 110g (M size) and it folds into half a jersey pocket.

Stay dry and comfortable in wet, stormy weather.

The 2.5 layer fabric features a durable woven outer shell with a waterproof polyurethane membrane rated at 10K WP (5K MVTR).

$\ensuremath{\mathsf{ \ \ }}\xspace$ wind faster.

Body-hugging fit prevents fabric from flapping in the wind.

FEATURES

CLOSURE

- Staydown puller
- Inner storm flap
- Water resistant and reflective zipper

CONSTRUCTION

- Reflective highlights Watercolumn 10000 mm
- 054440
- SEAMSFully seam-sealed
- LABEL
- Rain Ride
- Slim Fit

COMPOSITION

• Body : 100% PA

MAVIC

SIROCCO JACKET

This renewed featherlight and packable jacket protects you against wind and light shower. A must have.

Protection from wind and light rain

- Lightweight fabric provides a high degree of wind resistance and repels light shower
- Elastic cuffs and waist seal in body heat, keep out cold wind

Freedom of movement

Stretch from the fabric and preshaped sleeves increases your range of motion

Light and easy to pack

- Weighs only 70g
- Compresses into your jersey pocket

FEATURES

CLOSURE

• Full front zip YKK[®] Vislon zip

CONSTRUCTION

- · Reflective highlights
- Micro fleece collar lining

POCKETS

Storage pocket

LABEL

- Wind Ride
- SL Slim Fit

COMPOSITION

- Body: 90% PA, 10% EL
 Collar: 86% PES, 14% EL



SIROCCO VEST



MAVIC

This 55 gr featherlight and packable vest protects you against wind. A must have.

Wind protection

- Lightweight fabric provides a high degree of wind resistance
- Elastic waist to block out wind

Freedom of movement

Stretch fabric and stretch open mesh material on the back increases your range of motion

Light and easy to pack

- Weighs only 55g
- Compresses into a jersey pocket

FEATURES

CLOSURE

- Full front zip
 YKK[®] Vislon zip
- inter therein zip

CONSTRUCTION

Reflective highlights
Micro fleece collar lining

LABEL

- Wind Ride
- SL
- Slim Fit

COMPOSITION

- Body: 90% PA, 10% EL
- Back body: 82% PA, 18% EL







HOT RIDE+ GRAPHIC SL TEE W

This ultralight, close-fitting women's sleeveless base layer is made with recycled yarns and is ideal for staying cool in the hottest temperatures. It's also a great choice for indoor training.

Stay cool and dry in the hottest temperatures

- Exceptionally breathable 3D mesh enhances airflow for excellent moisture management.
- The 3D mesh is made with recycled polyester that wicks sweat and dries quickly.

Engineered pattern making

- Ergonomic flatlock seams on shoulders eliminated added layer or bump beneath bib short straps or a jersey.
- Armhole depth is wide enough to reduce chaffing and boost breathability.
- Minimalist finishing on bottom hem saves weight and reduces thickness for comfort.

Stylish

- Makes a style statement when jersey is unzipped or when it's worn on its own.
- The print design is both technical and distinctively feminine, with subtle shades that represent the dynamic, adventurous nature of riding.

FEATURES

FABRICS

Recycled fabrics

CONSTRUCTION

- Dropped hem
- Crew neck
- LABEL
- Hot Ride +
- Slim Fit

COMPOSITION

• Body : 93% PES, 7% EL





SEQUENCE PRO JERSEY

This high-performance eye-catching jersey is lightweight, comfortable and breathable for warmweather riding.

Cool and comfortable

- Highly breathable, quick-wicking, fast-drying fabric encourages air flow, keeping you from overheating
- Supple fabric feels soft to the touch makes it very comfortable to wear, thanks to a second skin effect

Slim fit

Highly stretch fabric able to fit well different women's bodies

Exclusive features and style

- 3 rear pockets and 1 zipped pocket for easy access and security to your ride essentials.
- Expandable pockets sit away from the body when fully packed
- All round elastic comfortably prevents jersey from riding up
- Chevron graphics placed on shoulders or on the pockets according to colorways express dynamic execution

FEATURES

- CLOSURE
- Full front zip
- Staydown puller

CONSTRUCTION

- Elastic gripper with silicone
- Set in sleeve

POCKETS

• 3 back pockets + 1 zipped and extra 'trash pocket'

LABEL

Hot Ride

COMPOSITION

Body: 86% PES, 14% EL
Sleeve: 86% PES, 14% EL





SEQUENCE JERSEY

Our streamlined jersey for riding without compromising functionality ideal for all your riding, training or speed in fast group rides.

Comfort and breathability

- Breathable fabric offers excellent moisture transfer
- Silicone elastic comfortably grips the body to hold jersey in place
- Technical pattern making construction prevents any fabric flapping

Suits for all body shapes

- Highly stretch fabric able to accommodate all women's body shapes
- Close fit without being restrictive with long bonded sleeves

Smart details

- Ergonomic back pockets easy to access on the move with an elasticated hem for added security
- Expandable pockets sit away from the body when fully packed
- All round elastic comfortably prevents jersey from riding up

FEATURES

- CLOSURE
- Full front zip
- Staydown puller
- Set in sleeve
- POCKETS
- 3 back pockets
- Flatlock seams
- Hot Ride

MAVIC

ESSENTIAL BIBSHORT W

This refined bib short is made to perform well on all kinds of rides with a comfortable, supportive pad and stylish design.

Comfortable leg support

- Durable, light-support fabric with high elasticity ensures a comfortable hold on your legs while pedaling.
- 4-way stretch fabric engineered for maximum elasticity and abrasion resistance thanks to polyamide.

All-day comfort with the right amount of cushioning

- Multi-layer Women's Ergo Essential W insert made with 2 different densities and progressive cushioning.
- Specifically constructed for female riders.

Ride-specific details and design

- Women's-specific bib straps add comfort and allow perfect adjustment to accommodate all bust sizes.
- Raw cut edge on bottom of legs, comfortable silicon grippers.
- Rear reflective items add visibility in low-light conditions.

FEATURES

INSERT

• Ergo Essential W

CONSTRUCTION

- Inseam length: 24 cm/9.5 inches
- Inside silicone leg grip
- Raw cut stretch layer

SEAMS

Flatlock seams

LABEL

Hot Ride

COMPOSITION

• Body: 78% PA, 22% EL

ESSENTIAL SHORT W

This comfortable, refined short is a versatile performer with a higher cut on the legs.

Comfortable leg support

- Durable, light-support fabric with high elasticity ensures a comfortable hold on your legs while pedaling.
- 4-way stretch fabric engineered for maximum elasticity and abrasion resistance thanks to polyamide.

All-day comfort with the right amount of cushioning

Multi-layer Women's Ergo Essential insert made with 2 different densities and progressive cushioning.

Specifically constructed for female riders.

Ride-specific details and design

- Waistband construction comfortably holds the shorts in place on the abdomen.
- Short inseam length (18cm) eliminates awkward tan lines and extends freedom of movement.
- Raw cut edge on leg bottom combined with silicon offers a comfortable grip
- Reflective elements add visibility in low-light conditions.

FEATURES

INSERT

Ergo Essential W

CONSTRUCTION

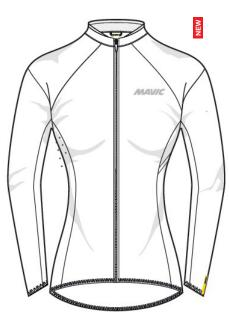
- Inseam length: 18 cm/7 inches
- Reflective highlights
- Inside silicone leg grip
- Raw cut stretch layer

LABEL

Hot Ride +

COMPOSITION • Rody: 78% PA 22%

• Body: 78% PA, 22% EL



SIROCCO JACKET W

This featherlight and packable jacket protects you against wind and light shower. A must have.

Protection from wind and light rain

- Lightweight fabric provides a high degree of wind resistance and repels light shower
- Elastic cuffs and waist keep wind and cold air out

Freedom of movement

Stretch from the fabric and preshaped sleeves increases your range of motion

Light and easy to pack

- Weighs only 65 g
- Compresses into your jersey pocket

FEATURES

CLOSURE

- Full front zip
 YKK[®] Vislon zip

CONSTRUCTION

Reflective highlights
Micro fleece collar lining

LABEL

- Wind Ride
- SL
- Slim Fit

COMPOSITION

• Body: 90% PA, 10% EL





a







COSMIC ULTIMATE III 😎

The high-performance road shoe that does it all. Made with cutting-edge materials and innovative design, this shoe features efficiency, support and a precision fit for all-rounders.

Ultra-efficient energy transfer.

- Patented Matryx® technology upper with Kevlar weaved into the material offers comfortable, efficient foot mapping support.
- Full Carbon Energy SLR outsole minimizes weight and rotational mass.
- Low 6.5mm stack height produces a more efficient pedal stroke.
- Thin sole construction keeps your foot close to the pedal for maximum efficiency.

Supreme foot support for sprinting, climbing and long rides.

- Matryx® overlap upper keeps the foot stable for maximum power transfer and a snug, comfortable fit across all areas of the foot.
- Low-profile collar around the ankle offers maximum range of motion.
- 3D Ortholite[®] insole offers support and long-lasting comfort.

Fit to perform.

BOA® Fit System IP1 offers obsessive adjustability with 1mm increments for effortless precision that better connects you to your gear.

WEIGHT (G) / SIZE 200 / 8.5

FEATURES

SOLE • Energy Full Carbon SLR Outsole

UPPER

BOA[®] Fit System IP1

PRODUCT DETAILS Rubber pads

Rubber pads

• SSC





COSMIC ELITE SL

A lightweight shoe made for alpine stage powered by the Boa[®] Fit System allows you to customize your fit.

Total support and comfort for intense efforts.

- Lightweight upper features a supportive TPU frame that is laser welded to ultralight mesh panels keeps your feet cool in the hottest temperatures.
- Heel support is integrated into the upper, eliminating the need for bulky materials on the outside of the shoe.

Maximum power transfer.

- Energy Carbon Comp Outsole maximizes pedaling power.
- High-quality Ortholite[®] insole is designed for long-lasting comfort and reduce vibration.

Precise fit and easy adjustability.

- The Boa® Fit System allows you to customize your fit with instant micro-adjustments for effortless precision that better connects you to your gear.
- Velcro front closure enhances fit adjustability.
- New anatomic shape for heel hold and a rounded toe box for improved stability and comfort.

WEIGHT (G) / SIZE 210 / 8.5

FEATURES

SOLE

Energy Carbon Comp Outsole

UPPER

- OrthoLite[®]
- BOA[®] Fit System IP1
- Welded mesh upper

PRODUCT DETAILS

• Rubber pads







COSMIC BOA

This road shoe offers light weight and the Boa® Fit System, making it perfect for climbing and performance road riding.

Fit to perform

Delivering fit solutions purpose-built for performance, the Boa[®] Fit System consists of three integral parts: a micro-adjustable dial, super-strong lightweight laces and low friction lace guides. Each unique configuration is engineered to deliver fast, effortless, precision fit.

Lightweight comfort and breathability.

- Supple synthetic micro-fiber upper offers optimal fit and breathability.
- Strategically placed laser-cut holes for added ventilation.
- 3D EVA tongue hugs the foot in just the right places for maximum comfort.
- High-quality Ortholite[®] insole for long-lasting comfort and performance.
- Roomier toe box.

Efficient power transfer.

Nylon and fiberglass sole is stiff for performance and power, but comfortable enough for all-day rides.

WEIGHT (G) / SIZE 250 / 8.5

FEATURES

SOLE

Energy Comp Outsole

UPPER

- OrthoLite®
- Boa® Fit System L6
- PRODUCT DETAILS
 Rubber pads



COSMIC BOA SPD

Perfect for touring or other adventures where you may spend time off the bike, this shoe combines the comfort, fit and efficiency of our Boa[®] closure with SPD cleats for walkability.

Versatile performance on and off the bike.

Rubber outsole for dirt riding adventures and coffee stops. Anti-slip tread for walking on slick concrete or pavement. Compatible with all SPD pedals. Energy Carbon Comp outsole. Index Energy Transfer: 80

Comfortable fit, easily adjustable.

■ BOA[®] Fit System on top of the foot makes it easy to dial in the fit with 1mm increments. Ortholite[®] insole offers maximum comfort on the soles of your feet.

Efficient power transfer.

Composite sole made from a combination of fiberglass and carbon for added rigidity. Low profile for optimal foot positioning.

WEIGHT (G) / SIZE 280 / 8.5

FEATURES

SOLE

Energy Comp Allroad Outsole

UPPER

OrthoLite®

Boa[®] Fit System L6

PRODUCT DETAILS

Rubber padsSPD Cleat Standard

ULTIMATE TRI

This high-performance triathlon shoe is made with cutting-edge materials and innovative design, delivering efficiency, support and a precision fit for competitive triathletes.

Exceptionally light and breathable

- Matryx[®] upper keeps the foot stable for maximum power transfer and a snug, comfortable fit across all areas of the foot. Woven material and vents offers maximum breathability.
- Designed to be superlight with a total weight of just 210g (size 8.5).
- Delivered with titanium V-plate.

Maximum power transfer

- Matryx[®] technology upper with Kevlar weaved into the material offers comfortable, efficient foot-mapping support.
- Full Carbon Energy SLR outsole minimizes weight and rotational mass.
- Low 6.5mm stack height produces a more efficient pedal stroke.
- Thin sole construction keeps foot close to the pedal for maximum efficiency.

Faster transitions

- Heel loop is designed specifically for triathlon use.
- Wider strap makes transitions fast and easy.
- Main strap can be cut to fit.
- Velcro under the Ortholite[®] insole keeps it in place during transitions.

WEIGHT (G) / SIZE 230 / 8.5

FEATURES

SOLE • Energy Full Carbon SLR Outsole

UPPER

Ergo Tri Strap
 OrthoLite[®]
 Matryx[®]

PRODUCT DETAILS

Cuttable main strap

MARTIG

COSMIC ELITE TRI

This triathlon performance shoe delivers a perfect balance between power transfer and comfort.

Pedaling power and efficiency.

Energy Comp Outsole brings the rider's sole closer to the pedal for increased efficiency. Index Energy Transfer: 50

Your feet stay cool and comfortable.

OrthoLite[®] ergonomic insole delivers superior cushioning and comfort. Supple synthetic micro-fiber upper delivers optimal fit and ventilation. Strategically placed laser-cut holes for airflow.

Faster through the transitions.

Heel loop is designed specifically for triathlon use. Wider strap makes transitions quick and easy.

WEIGHT (G) / SIZE 245 / 8.5

FEATURES

SOLE • Energy Comp Outsole

UPPER • OrthoLite®

PRODUCT DETAILSTriathlon specific heel loop









This durable trail shoe offers comfort, traction and protection that's perfect for trail riding or longdistance adventures.

Traction and stability on rugged terrain.

■ Energy Grip Trail Outsole offers stability and pedal control so you can ride harder and faster. Contagrip[®] tread offers superb traction and durability, and is 25% more grippy in wet and dry conditions than the leading competitor. Molded toe cap for added protection. Rigid internal plate delivers efficient pedaling performance, but is also flexible for walking. Removable cleat plate to switch from flat to clip-in pedals.

Adjustable fit for comfort and support.

Strap on top of the shoe offers excellent support. Quick Lace closure offers adjustable tightening. Endofit Tongue hugs the foot in just the right places for maximum comfort. Ortholite[®] insoles offer superior cushioning for riding and walking.

Rugged durability for off-road adventure.

Thermal bonded construction combines multiple layers without overlaps, reducing weight and creating a snag-free profile. Lightweight anti-rip material keeps trail dirt out and is easy to clean. Molded toe cap for better protection.

WEIGHT (G) / SIZE 370 / 8.5

FEATURES

SOLE • Contagrip[®]

UPPER
 OrthoLite[®]

PRODUCT DETAILS

EVA midsole

Quicklace™

Removable cleat plate to switch from flat to clip-in pedals







This versatile trail shoe is designed for comfort and style on and off the bike.

Plush comfort and adjustability.

• Lace closure offers adjustable support. OrthoLite[®] insoles for superior cushioning while riding or walking. High-volume design for improved comfort. Built with additional toe and heel protection for rough terrain.

Efficiency, stability and traction on or off the bike.

Energy Grip Trail Outsole offers stability and pedal control. Contagrip[®] tread delivers superb traction and durability in both wet and dry conditions. Rigid internal plate produces efficient pedaling performance, and is also flexible for walking. Index Energy Transfer: 60 Removable cleat plate to switch from flat to clip-in pedals.

Rugged durability for off-road adventure.

Synthetic upper with laser perforated venting for superior durability and easy cleaning. Molded toe cap for protection.

WEIGHT (G) / SIZE 355 / 8.5

FEATURES

SOLE

- Energy Grip Trail Outsole
 Contagrip®
- OrthoLite®

PRODUCT DETAILS

- EVA midsole
- Lace closure
- Removable cleat plate to switch from flat to clip-in pedals





ULTIMATE XC 🎫

This high-performance off-road shoe delivers best-in-class power transfer for XC, cyclocross or gravel racing. Superlight with a precise fit, it's the best way to feel totally connected to your bike.

Superior power transfer

- Full carbon sole is laid up by hand with uni-directional carbon fiber then embedded with epoxy thermo resin for superlight weight, stiffness and power transfer.
- External heel-counter and memory foam liner offer a super secure heel hold.
- Matryx[®] overlap upper keeps the foot stable for maximum power transfer and a snug, comfortable fit across all areas of the foot.
- Low-profile collar around the ankle offers maximum range of motion.

Superlight weight

- Made with our lightest carbon outsole for efficient climbing and acceleration.
- Matryx[®] upper eliminates excess material, offering more support with less weight.
- Overall weight is less than 300g.

Precise fit and connection to the bike

- Two BOA® Fit System IP1 dials offer precision fit and micro-adjustability in 1mm increments, with a quick and easy release system.
- Minimalist rubber platform for maximum support with SPD pedals.
- Compatible with spikes.

WEIGHT (G) / SIZE 330 / 8.5

FEATURES

SOLE

• Energy Grip Terra Carbon SL Outsole • Spikes ready

UPPER

- OrthoLite®
- Boa IP1
 Matrvx[®]

- mau

• SSC

- Rubber pads
- · Delivered with mesh shoe bag







CROSSMAX ELITE SL

An off-road shoe that combines comfort with power, ready for any kind of adventure, whether it's gravel, cyclocross, or XC racing.

Protection and durability

- High-end synthetic woven material is easy to clean and durable
- Extended Rubber Toe cap texture for lightness & durability
- High abrasion lining

Precise fit and easy adjustability

- The Boa® Fit System allows you to customize your fit with instant micro-adjustments for effortless precision that better connects you to your gear.
- Velcro front closure enhances fit adjustability.

Grip on off-road terrain

- Full injected outsole with carbon fiber(10%) providing high abrasion resistance, better grip than previous version, no risk of disbonding, longer durability
- 6 traction and 3 breaking lugs with bigger volume for walk stability and good pedal support

WEIGHT (G) / SIZE 161 / 8.5

FEATURES

SOLE

- Spikes ready
 Energy Grip Terra SL Outsole
- UPPER
- OrthoLite[®]
- Boa[®] Fit System L6

PRODUCT DETAILS

• Delivered with removable dry traction studs







CROSSMAX BOA

With the Boa® Fit System and a roomy toe box, this lightweight cross-country shoe is comfortable, efficient and ready to rip.

Fit to perform

Delivering fit solutions purpose-built for performance, the Boa[®] Fit System consists of three integral parts: a micro-adjustable dial, super-strong lightweight laces and low friction lace guides. Each unique configuration is engineered to deliver fast, effortless, precision fit.

Excellent fit and ventilation.

- Supple synthetic micro-fiber upper offers optimal fit and breathability.
- Strategically placed laser-cut holes for added ventilation.
- 3D EVA tongue hugs the foot in just the right places for maximum comfort.
- High-quality Ortholite[®] insole for long-lasting comfort and performance.
- Roomier toe box.

Effective power transfer combined with off-road stability. Index Energy Transfer: 40

WEIGHT (G) / SIZE 320 / 8.5

FEATURES

SOLE • Energy Grip Trail Outsole

UPPER • OrthoLite®

Boa[®] Fit System L6



CROSSMAX BOA SPEED

With the Boa[®] Fit System and a roomy toe box, this lightweight cross-country shoe is comfortable, efficient and ready to rip, featuring a subtle reflective print.

Fit to perform

Delivering fit solutions purpose-built for performance, the Boa[®] Fit System consists of three integral parts: a micro-adjustable dial, super-strong lightweight laces and low friction lace guides. Each unique configuration is engineered to deliver fast, effortless, precision fit.

Excellent fit and ventilation.

- Supple synthetic micro-fiber upper offers optimal fit and breathability. A subtle reflective print brings visibility on the upper and a modern look.
- Strategically placed laser-cut holes for added ventilation.
- 3D EVA tongue hugs the foot in just the right places for maximum comfort.
- High-quality Ortholite[®] insole for long-lasting comfort and performance.
- Roomier toe box.

Effective power transfer combined with off-road stability.

- Energy Grip Terra Outsole and Contagrip® for traction and energy transfer in variable terrain.
- Index Energy Transfer: 40

WEIGHT (G) / SIZE 179 / 8.5

FEATURES

SOLE • Energy Grip Trail Outsole

UPPER
OrthoLite[®]
Boa[®] Fit System L6







KSYRIUM GLOVE

Gloves with the best combination of breathability and comfort for very long rides without any tingling sensation.

Eliminate tingling sensation in the hands

High performance gel and foam pads located in strategic areas provide long-term cushioning and protection against fall

Lightweight and breathable

- Very light, ventilated stretch fabric on back offers excellent moisture transfer and ventilation
- Lasercut microvents on palm for extra ventilation

All day riding comfort

- Pre-shaped patterning, increases flexible fit and allows maximum range of movement
- Grip tab with silicon print on cuff for easy on/off
- Adjustable wrist closure strategically places on internal side reduces irritation and pressure points in the wrist when riding

FEATURES

ERGO RIDE

- Gel padding
- Pull tab
- Easy on-off fingertips tabs

CLIMA RIDE

Micro Vent

PRODUCT DETAILS

Adjustable hook and loop closure

FABRICS • Nose Wipe

LABEL

Hot Ride

CLOSURE

Velcro closure

COMPOSITION

Backhand: 89% PA, 11% EL
Palm: 60% PA, 40% PU





ESSENTIAL GLOVE

Updated version of best selling Essential glove features comfortable gel padding and effective moisture management.

Cushioned for long-lasting comfort.

Larger foam pads have been strategically positioned to minimize road vibrations and maximize comfort on longer rides.

Keep your hands cool, dry and comfortable.

- Moisture-wicking 4-way stretch open mesh fabric on back of hand provides excellent breathability.
- Synthetic leather perforated palm provides excellent grip and bar feel in all weather conditions.
- Soft nose wipe on thumb to absorb sweat.

Easy to put on and remove.

- Simple on/off pull tab on cuff makes them easy to remove.
- Fingertip tabs help make it easier to remove gloves.

FEATURES

ERGO RIDE

- Gel padding
- Pull tabEasy on-off fingertips tabs
- CLIMA RIDE
- Micro Vent
- FABRICS • Nose Wipe





COSMIC GLOVE







Our pro-level glove for riders who want the ultimate in temperature control and bike contact.

Second-skin pro fit

- Breathable and lightweight fabric with excellent mechanical stretch on backhand provides second-skin effect
- Single layer palm with no padding for 100% handlebar feel
- Preshaped palm to reduce excess fabric and increase handlebar comfort

Ready for the heat

Full ventilated palm with lasercut microvents for extra ventilation

Functional throughout the ride

Grip tab with silicon print close to wrist for easy on/off

FEATURES

• Easy on-off fingertips tabs

• Micro Vent

FABRICSNose Wipe



COMPOSITION

Backhand: 87% PA, 13% EL
Palm: 60% PA, 40% PU

DEEMAX GLOVE

This second-skin enduro glove offers comfort, freedom of movement, and a high-performance feel.

Protection and comfort.

■ Highly durable fabrics made specially for enduro riding.

Improved dexterity and control.

Silicone printing on fingertips provides secure grip for shifting and braking. Preshaped gloves are tailored for on-bike finger dexterity.

MTB-specific features and functionality.

Specific fabric in fourchette to bring breathability Integrated nosewipe to wipe away sweat. Laser cut micro-ventilations in the palm for added breathability.

FEATURES

• Micro Vent

• Washable

LABEL

Hot Ride

• Silicon grip



XA GLOVE

Improve your control and protect your hands with this durable, comfortable trail-riding glove.

Dexterity and control.

Shifter-friendly silicone printing on finger tips for extra grip. Close fitting with preshaped construction

Comfort and protection for MTB.

■ Backhand reinforcement with a reinforced knuckle area offers protection from branches and other trail obstacles. Ortholite[®] palm padding reduces shocks and vibrations and offers added crash protection.

Long-lasting durability.

Highly durable material specifically adapted to MTB riding, with a special reinforcement area between thumb and index finger.

FEATURES

• Pad Ortholite® foam

CLIMA RIDE Micro Vent

PRODUCT DETAILS

Elastic CuffWashable

• Hot Ride

• Zoned reinforcement and cushioning





SUMMER UNDERHELMET CAP

This lightweight, highly breathable cap fits under your helmet to keep you cool and dry.

Absorbs sweat to keep you dry and comfortable

Stretchy open mesh fabric with excellent moisture transfer and ventilation

Integrated design for a perfect fit

- Flatlock seams for excellent comfort
- Designed to pair perfectly with Mavic helmets

FEATURES

• Hot Ride

COMPOSITION

- Body: 100% PES
- Body insert: 86% PES, 14% EL

COMETE SOCK

S Martin Contraction of the second seco

This technical socks bring the perfect solution in term of comfort and vibration control.

Absorption of vibrations

Cushion pillows on the sole to reduce vibrations

All day riding comfort

- Cupron[®] seam for odor control and antimicrobial properties
- Circulation of blood boosted thanks to pressure points
- Honeycomb structure on ankle to avoid any wrinkles
- Left and Right specific anatomy

Exclusive style

Over branding for brand addicts



ESSENTIAL HIGH SOCK

High length thin and ventilated race sock

Lightweight and breathable

Specific open mesh construction over top of foot for excellent ventilation while riding

All day riding comfort

Q-Skin[®] fiber maintains the natural balance of the skin, odor control and antimicrobial properties Reinforced toe with terry-knit on the metatarsals for more cushioning Anatomical fit, specific left and right Integrated construction to fit precisely with Mavic shoes Flatlock seams on the toes

High-cut style.

■ Higher cuff of 18 cm / 7 inch.

FEATURES

PRODUCT DETAILS
 High single cuff

Open structure for increased breathability

Hot Ride

COMPOSITION • Body : 93% PA, 7% EL







ESSENTIAL MID SOCK

Mid-height, thin and ventilated race sock.

Lightweight and breathable.

Specific open mesh construction over the top of the foot for improved ventilation.

All-day riding comfort

Q-Skin[®] fiber maintains a natural balance of the skin with odor control and antimicrobial properties. Reinforced toe with terry-knit on the metatarsals for more cushioning. Anatomical fit, specific left and right. Integrated construction to fit precisely with Mavic shoes. Flatlock seams on the toes.

Mid-cut style.

Length of 15 cm / 6 inch.

FEATURES

PRODUCT DETAILSOpen structure for increased breathability

Hot Ride

COMPOSITION

Body : 93% PA, 7% EL







GRAPHIC HIGH SOCK





NEW

NEW

MAVIC

An eye-catching, lightweight supportive cycling sock.

Lightweight and breathable

- Specific open mesh construction over the top of the foot for improved ventilation
- Lightweight and fast-drying fiber composition

All-day riding comfort

- Zoned reinforcement and cushioning for added comfort
- Anatomical fit, left- and right-foot specific
- Flatlock seams on the toes

Striking colors and design

This season's graphic print available in four color schemes

FEATURES

PRODUCT DETAILS

- High single cuff
- Open structure for increased breathability

SEAMS

Flatlock seams

LABELHot Ride

• Zoned reinforcement and cushioning

COMPOSITION

• Body : 93% PA, 7% EL



DEEMAX SOCK

High cut, durable mid weight sock with enduro graphics

All day riding comfort

Zoned cushioning and reinforcement for maximum support where you need it

Ergonomic fit

Left and Right specific anatomy

FEATURES

• Flatlock seams

LABEL
 Hot Ride

CONSTRUCTION • Zoned reinforcement and cushioning

COMPOSITION • Body : 93% PA, 7% EL





ESSENTIAL H20 ROAD SHOE COVER

Made with warm neoprene material, these shoe covers protect your feet from the elements and increase your visibility in low-light conditions.

Keep your feet warm in cold, wet conditions.

Neoprene shell keeps your feet warm even when wet.

Be more visible in low-light conditions.

■ Reflective highlights improve visibility in darkness and low light.

FEATURES

- PRODUCT DETAILS
- Cleat & walking opening
- Reflective highlights High-durability material under foot

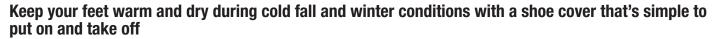
• Flatlock seams

LABEL • Cold Ride

COMPOSITION • Body : 100% NEOP



ESSENTIAL THERMO SHOE COVER



Warm feet in cold, wet conditions

Brushed softshell fabric offers a high level of insulation for cold-weather riding Water resistance treatment

Easy to put on and remove

■ Lateral zip with Velcro closure for quick and easy on/off

FEATURES

PRODUCT DETAILSHigh-durability material under foot

LABEL

Cold Ride

CLOSURE

- Waterproof zipper
- Velcro closure

COMPOSITION

• Body : 100% PES







TOE WARMER

Added warmth for toes on cooler days.

Softshell fabric blocks out cold wind and rain.

Soft hand feel and stretch. DWR coating and waterproof breathable membrane.

Secure traction and grip.

Silicone print adds grip for easier walking.

FEATURES

PRODUCT DETAILS

- Cleat passage opening
- TPU front pad for walkability
 Synthetic toe cap
- ojnatodo

LABELCold Ride

COMPOSITION

• body : 50% NEOP, 45% PA, 5% EL







COSMIC H20 ARM WARMER

Designed with brushed fabric and water repellent treatment, this protective arm warmer keeps you warm and dry in wet weather.

Protect your arms from rain and cold.

Teflon fabric treatment repels oil and water, so you stay warm and dry in cold, wet conditions. Brushed interior for cozy warmth.

Be more visible in low-light conditions.

Strategically placed reflective details add visibility without compromising breathability.

Integrated design.

Fits perfectly with a Mavic short sleeve jersey.

FEATURES

PRODUCT DETAILS

· Elastic cuff with silicone grip

Reflective highlightsFlatlock seams silver reflective

LABEL
 Old Ride

COMPOSITION • body : 84% PA, 16% EL

COSMIC H20 LEG WARMER

Made with brushed fabric and a water repellent treatment, this full-length leg warmer keeps you warm and dry in cool, wet weather.

Protect your legs from rain and cold.

- Teflon fabric treatment repels oil and water, so you stay warm and dry in cold, wet conditions.
- Brushed interior for cozy warmth.

Be more visible in low-light conditions.

Strategically placed reflective details add visibility without compromising breathability.

Integrated design.

Fits perfectly with Cosmic Thermo bib short for a versatile combination in cold, wet weather.

FEATURES

PRODUCT DETAILS

- · Elastic cuff with silicone grip
- Reflective highlights
- Flatlock seams silver reflective

LABEL • Cold Ride

COMPOSITION • body : 84% PA, 16% EL